*Perlite is one of the most overlooked insulating materials, especially as it offers numerous advantages over other organic and inorganic insulation materials.* 

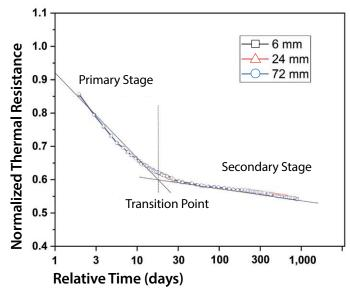
Photo Courtesy: Supreme Perlite

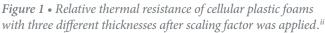
In an era of growing concern for the impact that building materials and products have on the environment, the choice of which materials to use is increasingly informed by relative performance and sustainability metrics. An extensive review of international literature and comparative technical studies finds that perlite is very much seen as a sustainable, natural and user-friendly alternative to competing organic and inorganic insulating materials, like PUR-foam and EPS coming from non-replenishable sources and mineral wools. Global academic research and official technical reviews from certified national bodies argue decisively in favor of perlite as having a minimal Global Warming Potential (GWP) and that perlite-based insulation

offers consistent thermal performance over the application life-cycle while at the same time protecting structures from fire. The information presented here relies on data compiled from a range of independent international bibliographies focusing on the performance of various insulation materials over time, the efficient use of raw materials and waste generated, and their relative fire-resistant qualities.

#### Introduction

Perlite is a naturally occurring, siliceous volcanic mineral that expands when heated to form a froth of tiny glass bubbles of entrapped air. The resultant ultra-lightweight material, referred to simply as *expanded perlite*, is durable, non-combustible





## Aging/Drop of Thermal Insulation Performance of Expanded Polystyrene/Polyurethane

Thermal resistance of expanded polystyrene decreases by up to 43% (from 2.485 m<sup>2</sup>·K·W<sup>-1</sup> to 1.424 m<sup>2</sup>·K·W<sup>-1</sup>) after roughly 5,000 days from production.<sup>[2]</sup>

■ Thermal resistance of rigid polyurethane falls by up to 27.5% (from 2.579 m<sup>2</sup>·K·W<sup>-1</sup> to 1.897 m<sup>2</sup>·K·W<sup>-1</sup>) after 5,000 days.<sup>[2]</sup> The same trend has been identified for polyurethane (PU) foam insulation in refrigerator panels.<sup>[3]</sup>

*By contrast, perlite is dimensional, stable and keeps its insulating performance 100%. It maintains its structural integrity and retains stable thermal conductivity for the entire lifetime of the building.* 

(Class A1 / DIN 4102), inorganic, and ultra-lightweight with a bulk density range of between 40 Kg/m<sup>3</sup> and 140 Kg/m<sup>3</sup> (2.5 – 9.0 lb./ft<sup>3</sup>). Expanded perlite has low thermal conductivity at 0.044 W/mK (0.023 BTU/hr·ft·°F) at ambient conditions, with an *R-value* of approximately 3.0 - 3.5 per inch at a mean temperature of 40 deg F (4 deg C) for product 4.1 - 7.4 lb/ft<sup>3</sup> (66 – 118 kg/m<sup>3</sup>). It is resistant to chemical attack, odorless, pH neutral and can be produced to comply with ASTM C332<sup>i</sup> and ASTM C549. Construction grade expanded perlite replaces chemical insulators and products such as expanded polystyrene (EPS), extruded polystyrene (XPS), and polyurethane foam. Such chemical products are highly combustible, contain Volatile Organic Compounds (VOCs), are organic and deteriorate with time.

For example, the performance of cellular plastic foams as insulating materials is not stable over the long-term (see Figure 1). Both EPS and XPS deteriorate with time in two main stages.<sup>1</sup> In the primary stage (under 5 years), air from the outside penetrates the insulating material and replaces the insulating gas inside each enclosed cell. In the secondary stage (5 years and up), the gases that penetrated the internal air bubbles are slowly lost to the outside without being replaced, resulting in gradual shrinking of volume. The morphological change and the replacement of low conductivity gas with air causes an overall decrease in thermal resistance of the foam-based insulation.

### Perlite: The Safe and Fully Natural Material

Both unexpanded and expanded forms of perlite are fully natural, inert, mineral-based materials. No long-term health effects have been linked to perlite mining, processing, or application and installation activities, provided that the prescribed occupational exposure limits (OEL) and means of using Personal Protective Equipment are observed. For more information, see the relevant information published by the Perlite Institute.<sup>iii</sup>

### **Embodied Energy and Embodied Carbon**

Embodied energy (EE) and embodied carbon (EC) constitute two important metrics for examining the relative amount of energy involved in manufacturing a product. Embodied energy accounts for the energy used for extracting and processing of raw materials, manufacturing, transportation and distribution, and final construction or assembly. Embodied

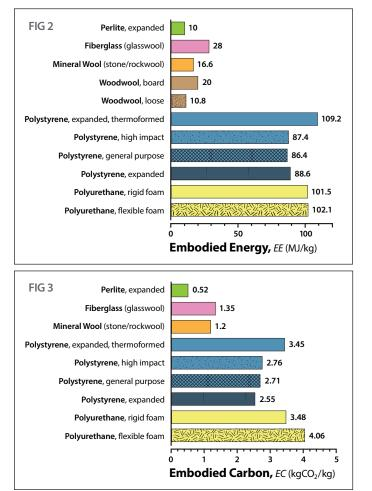
iii • "Perlite, the Safe and Fully Natural Material." See Perlite Institute webpage, https://www.perlite.org/perlite-the-safe-and-fully-natural-material

i • ASTM Standard C332-99, 2017, "Standard Specification for Lightweight Aggregates for Insulating Concrete," ASTM International, West Conshohocken, PA, 2017, DOI: 10.1520/C0332-99 and ASTM Standard C549-18, 2018, "Standard Specification for Perlite Loose Fill Insulation," ASTM International, West Conshohocken, PA, 2017, DOI: 10.1520/C0549-18

ii • ISO 11561:1999, "Aging of thermal insulation materials: determination of the long-term change in thermal resistance of closed-cell plastics (accelerated laboratory test methods)", International Organization for Standardization, Genova, CH, 1999



A selection of sustainable building products and processes made using expanded perlite. From top left: cryogenic LNG storage tanks insulated with expanded perlite, thermal insulating exterior perlite plaster, perlite-filled acoustic ceiling tiles, fire-resistant and insulating door cores, block walls insulated with loose-fill perlite, in-ground swimming pool shaped and insulated with perlite concrete, perlite bags laid down prior to concrete pour to insultate the slab, lightweight perlite concrete installed on a roof deck, and horticultural perlite in lightweight engineered soils for roof gardens.



*Embodied Energy (Fig 2) and Embodied Carbon (Fig 3) of raw and expanded perlite and other insulating building materials*<sup>[4], [5]</sup>

carbon is the sum of fuel-related carbon emissions (i.e. embodied energy that is combusted, but not feedstock energy retained within the material) and process-related carbon emissions (i.e. non-fuel related emissions that may arise, for example, from chemical reactions). This document follows a cradle-to-gate approach, in which the impact of the product is considered from the point of extraction of the raw materials up to distribution of the finished goods.

Figure 2 and Figure 3 present embodied energy and embodied carbon, respectively, under the cradle-to-gate boundaries, for perlite and other insulating materials.

Expanded Perlite has minimal embodied energy and embodied carbon compared to all other organic and inorganic alternatives. The values for raw perlite ore are 0.66 MJ/kg and 0.03 kg CO<sub>2</sub> eq/kg, respectively.

### **Global Warming Potential and Applications**

Global Warming Potential (GWP) is the appraisal of a material's relative contribution to greenhouse gas emissions, such as carbon dioxide (CO<sub>2</sub>), methane (CH<sub>4</sub>), and ozone (O<sub>3</sub>). GWP is calculated at the manufacture (Stage A), use (Stage B), and end-of-life

stages (Stage C), and it is calculated as the sum of emissions of the greenhouse gases (CO<sub>2</sub>, N<sub>2</sub>O, CH<sub>4</sub> and VOCs) multiplied by their respective GWP impact factors.

GWP of expanded perlite and other insulating materials calculated on mass and volume basis is presented in Figure 4 and Figure 5, respectively. As shown in Figure 4, expanded perlite offers an extremely favorable GWP when compared on a mass-to-mass basis to similar alternatives such as mineral wool, EPS, fiberglass, extruded polystyrene and polyurethane foam. It accounts for only 0.52 kg CO<sub>2</sub> equivalent, which is five times lower compared to polystyrene at 2.70 kg CO<sub>2</sub> equivalent.

A similar observation (Figure 5) can be made when GWP values are compared on a volume basis per  $m^3$  of material. In that case, fiberglass presents the least impact with 12.8 kg CO<sub>2</sub> equivalent per  $m^3$  of material, while perlite comes in third at 60.1 kg CO<sub>2</sub> equivalent. This is explained by the extremely low densities of both EPS and fiberglass in comparison to that of expanded perlite considered.

Table 1 presents key environmental metrics associated with 'cradle-to-gate' manufacturing processes for common insulating products including raw material extraction, transportation to the processing facility, and final manufacturing (EN 15804<sup>iv</sup>).



Reclaimed perlite mining operations. After ore extraction, stockpiled topsoil is replaced and the landscape is replanted with native plants and grasses. Pictured Above: Reclaimed sections of the Hess Perlite Mine (top) in southeast Idaho, USA and the Dicalite Perlite Mine (above) in central New Mexico, USA.

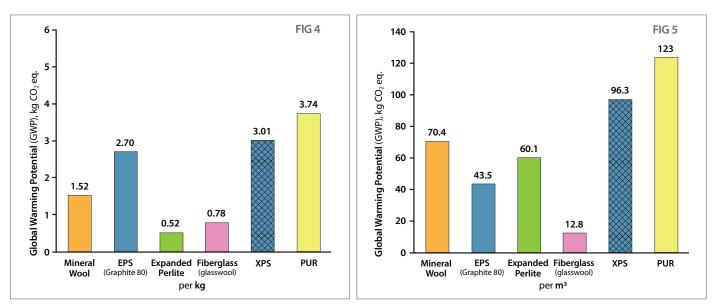


FIG 4, 5 • Global Warming Potential of expanded perlite and other building insulation materials calculated on a mass basis (per kg—Fig 4) and volume basis (per  $m^3$ —Fig 5) <sup>[6]-[8]</sup>

ENVIRONMENTAL METRICS OF INSULATING MATERIALS													
		PROPERTIES											
COMMON INSULATING	Density (kg/m³)	Fire Protection Class	Insulation: Thermal Conductivity (W/m²K)	Insulation: Thickness at 0.15 W/Km <sup>2</sup> (mm)	Ozone Depletion Potential [ODP] (µg R11 eq.)		Photochemical Ozone Depletion Potential [PODP] (g Ethene eq.)		Eutrophication Potential [EP] (g Phosphate eq.)		Acidification Potential [AP] (g SO <sub>2</sub> eq.)		
MATERIALS					Per kg	Per m <sup>3</sup>	Per kg	Per m <sup>3</sup>	Per kg	Per m <sup>3</sup>	Per kg	Per m <sup>3</sup>	
Expanded Perlite [6]	115.00	A	0.042	273	1.21E-06	1.40E-04	0.068	7.81	0.099	11.4	0.53	60.9	
Mineral Wool [6] (Stone/Rock Wool)	46.25	A	0.037	240	2.21E-05	0.001	0.378	17.50	0.978	45.2	6.90	319.0	
EPS Insulation Graphite 80 [7]	15.00	E	0.031	202	0.174	2.81	20.6	332.0	0.628	10.1	6.82	110	
Fiberglass Insulation [8]	16.41	A	0.037	240	69.9	1150	0.45	7.35	2.50	41.1	7.35	121	
XPS Insulation [6]	32.00	E	0.036	234	2.98E-05	9.54E-04	1.390	44.60	0.523	16.7	4.09	131.0	
PUR Insulation [6]	33.00	В	0.026	160	5910	195000	4.950	163.0	1.240	40.8	7.73	255.0	

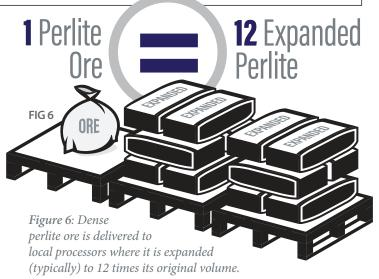
**Ozone Depletion Potential** (ODP) measures the potential of emissions of chlorouorohydrocarbons (CFCs) and chlorinated hydrocarbons (HCs) for depleting the ozone layer. The aforementioned are major contributors to the greenhouse effect. **Photochemical Ozone Creation Potential** (POCP) scale quantifies the relative abilities of volatile organic compounds (VOCs) to produce ground-level ozone. **Eutrophication Potential** (EP) covers the impact on terrestrial and aquatic environments due to over-fertilization or excess supply of nutrients, particularly focusing on the most important substances nitrogen (N) and phosphorus (P). **Acidification Potential** (AP) measures the contributions of SO<sub>2</sub>, NO<sub>3</sub>, HCl, NH<sub>3</sub> and HF to the potential acid deposition, i.e., on their potential to form H<sup>+</sup> ions.

*Table 1 • Environmental metrics for perlite and other alternative building insulation materials, per mass and per volume*<sup>[6]-[8]</sup>.

Ozone Depletion Potential (ODP), Photochemical Ozone Depletion Potential (PODP), Eutrophication Potential (EP), and Acidification Potential (AP) are important metrics reflecting the relative environmental impact of construction products. Among all the commonly used building insulation materials compared, expanded perlite has the least ODP, PODP, EP and AP values calculated on either a mass or volume basis, and the least environmental impact overall. (Marginally lower values for PODP of fiberglass and EP of EPS are only evident when calculated on a volume basis as a result of their extremely low densities.)

### Efficient Mining, Expansion & Transport

The global perlite industry actively mines a total of less than 8 square km (3 sq miles) annually, as noted in a relevant Perlite Institute brochure.<sup>v</sup> Perlite mining and processing takes place close to the surface with minor quantities of overburden and waste produced. According to the 2021 USGS report, annual worldwide perlite extraction is approximately 3.1 mil.



metric tons and known reserves are estimated to be in excess of 350 mil. metric tons; annual production represents less than 1% of the known world reserves.<sup>1</sup> The list of reserves continuously expands with new deposits discovered.

Lightweight perlite construction grade aggregate is expanded at perlite factories to an average 12 times its original volume. Thus, mining volume,

iv • BS EN 15804:2012+A2:2019, "Sustainability of construction works. Environmental product declarations. Core rules for the product category of construction products."



Not only is expanded perlite sustainable, it's enduring. Top: Perlite loose fill block insulation is easy to place and easily performs for the life of the building. Above: Urban landscapes need to be viable for the long term—unlike short-lived compost, native soils amended with perlite provide structural and water-retentive improvement indefinitely.

energy and environmental impacts are 12 times less compared to ordinary unexpanded aggregates, like sand and gravel, on a volume-to-volume basis. Expansion occurs as a single-step thermal process and the energy involved is often as low as 1.5–2.0 MBTU per ton.

Perlite manufacturers are located around the world. It is a locally available building material in almost every country worldwide. Local distribution of expanded perlite is viable and LEED compliant when the distance from the manufacturing plant is less than 500 Km (310 miles). Transportation is carried out via road, rail, and ocean-going vessels.

#### Selected Applications PERLITE LOOSE-FILL WALL INSULATION

Expanded perlite offers very favorable environmental attributes combined with optimum thermal performance. Low U-values (thermal transmittance values), offer easy pathways to compliance with increasingly stringent building performance requirements. The U-values achieved are maintained over the lifecycle of the building. Construction grade perlite easily lasts for the typical lifetime of a building (usually 50 years) and will continue to offer the same U-value for many years beyond, which is not the case for petroleum-based insulators which experience degradation over time and a decrease of their U-value. Additionally, and in contrast to perlite which is non-combustible, they are a high fire hazard threat. Optionally, expanded perlite may be coated to render it hydrophobic and reduce the moisture absorption.

#### PERLITE LIGHTWEIGHT INSULATING CONCRETE

Perlite lightweight insulating concrete consists of a mix of construction grade expanded perlite aggregate, cement and optionally sand. Perlite lightweight insulating concrete reduces building dead loads; hence structural requirements (beams, columns). It further displaces the total volume of concrete (a known contributor to greenhouse gas emissions), as well as reinforcement, which further saves on natural resources. Perlite lightweight insulating concrete is the most widely available thermal insulating concrete with a very low thermal conductivity value of k = 0.07 - 0.08 W/mK (0.04 - 0.046 BTU/hr·ft·°F). Perlite lightweight insulating concrete roofing offers higher thermal insulation performance coupled with the durability and strength of concrete.

#### **OTHER BUILDING PRODUCTS**

Construction perlite is used by numerous building material manufacturers to produce sustainable products, such as thermal insulating and fireresistant plasters, acoustic products, and lightweight construction products (mortar, glue, paint, adhesive, etc.).

v • "Sustainability Fact Sheet", The Perlite Institute webpage, https://www.perlite.org/wp-content/uploads/2018/03/ sustainability-factsheet-perlite.pdf

#### PERLITE FOR BUILDING LANDSCAPE APPLICATIONS

Fine grade perlite is used for landscape applications as an inorganic, pH neutral, fully natural waterretaining soil additive to reduce overall irrigation demand by 50% in sandy soils, as proven in a recent Perlite Institute study. This reduces the demand for irrigation water and encourages larger beautification areas.

**Coarse grade perlite** is used as a lightweight soil conditioner to reduce dead load on building planters or roof gardens. This allows for bigger, deeper and greener podiums and raised bed landscaping. Due to its grain size coarse perlite improves the soil structure, adding more "loft" and "texture" to keep the soil well aerated and loose.

### Summary

The environmental aspects of construction grade expanded perlite insulation improves the overall sustainability of modern building construction. Perlite offers a minimal Global Warming Potential (GWP) and favorable Embodied Energy (EE) and Embodied Carbon (EC) factors in comparison with other common insulating materials when calculated on a mass basis.

Perlite presents a considerably lower environmental footprint and minimum Ozone Depletion, Photochemical Ozone Depletion, Eutrophication Potential, and Acidification Potential in comparison to other competing organic and inorganic building insulation materials. • Perlite offers thermal insulation and stable U-value performance that lasts for the entire design life of the building.

 Perlite lightweight concrete is ultra-lightweight, which allows for the reduction of structural building elements during the design/construction phase.

- Perlite is non-combustible and fire-resistant.
- Perlite products do not pose health risks commonly associated with other construction products (i.e. silicosis and VOCs).

• Emissions associated with transport are reduced because perlite is lightweight and is either locally or regionally available.

• There are significantly fewer natural resources consumed per volume of finished product.

#### **BIBLIOGRAPHY**

[1] H. Choi, H. Ahn, G. Choi, J. Kang, and J. Huh, "Analysis of Long-Term Change in the Thermal Resistance of Extruded Insulation Materials through Accelerated Tests," *Appl. Sci.*, vol. 11, 2021.

[2] H. J. Choi, J. S. Kang, and J. H. Huh, "A Study on Variation of Thermal Characteristics of Insulation Materials for Buildings According to Actual Long-Term Annual Aging Variation," *Int. J. Thermophys.*, vol. 39, no. 1, pp. 1–11, 2018.

[3] K. E. Wilkes, D. W. Yarbrough, W. A. Gabbard, G. E. Nelson, and J. R. Booth, "Aging of polyurethane foam insulation in simulated refrigerator panels -Three-year results with third-generation blowing agents," *J. Cell. Plast.*, vol. 38, no. 4, pp. 317–339, 2002.

[4] G. Grazieschi, F. Asdrubali, and G. Thomas, "Embodied energy and carbon of building insulating materials: A critical review," *Clean. Environ. Syst.*, vol. 2, no. January, p. 100032, 2021.

[5] G. Hammond and C. Jones, "BSRIA Guide, The Inventory of Carbon and Energy (ICE): Embodied energy and carbon in construction materials," 2011.

[6] "ÖKOBAUDAT–Sustainable Construction Information Portal." [Online]. Available: https://www.oekobaudat.de/en.html. [Accessed: 10-Oct-2021].

[7] "EPD Danmark (Environmental Product Declaration)." [Online]. Available: https://www.epddanmark.dk/uk/. [Accessed: 10-Oct-2021].

[8] "EPD-norge (Environmental Product Declaration)." [Online]. Available: https://www.epd-norge.no/. [Accessed: 10-Oct-2021].



Perlite Institute, Inc. www.perlite.org • (717) 238-9723

Copyright © 2023 Perlite Institute All Rights Reserved